Scouting Safely in the Grand Teton Council



Alan A. Rogers, Chairman

GSLC – Risk Management/Health & Safety Committee



Serious Incidents Occur!

Serious injuries or fatalities have resulted from:

- Automobile accidents
- Falls from elevation
- Cliff diving*
- Horseplay
- Lightning strikes
- Paintball *
- Heart attack (adults)

- Climbing & rappelling *
- Whitewater rafting*
- Personal watercraft*
- Snowmobiling
- ATV use*
- Tunneling in sand
- Hiking

^{*}Activities requiring specialized training or that are unauthorized or restricted.

Safety Principles for Scouting Activity Programs



in the
Grand Teton Council

Safety Principles

that will reduce the risk of incidents, losses, and litigation...



...for Scout leaders

We were gonna.....

- Register...
- File a tour permit...
- Read the Guide to Safe Scouting's list of Unauthorized and Restricted Activities...
- Inform parents about our activities...
- Attend basic training & monthly roundtables...
- Provide adequate supervision...
- Protect ourselves...

Areas to Improve

Training

All Units -

- Fast Start
- Basic training
- Wood Badge
- Roundtable
- Tenure of Leaders
- Available Time to Serve
- Weigh Activity Purpose vs. Risk

LDS Units -

- Handbook
- Duty to God
- PriesthoodLeadership Mtg


Training

- Expectation of training for all leaders
 - Every boy deserves a
- Identify training resources
 - Chartered organization
 - Commissioner support
 - Attendance at roundtables
- All leaders required to complete:
 - This is Scouting
 - BSA-Youth Protection training
- Additional training -specific activities
- Consider need and frequency for retraining?

"Two-deep" Leadership

(at least two adults for each activity)

- Required for Scout activities
- At least one registered adult and a parent of a participating Scout
 - One must be 21 or older
 - Never go alone.
 - Safety Rule of Four
- The "Buddy" system protects leaders & youth

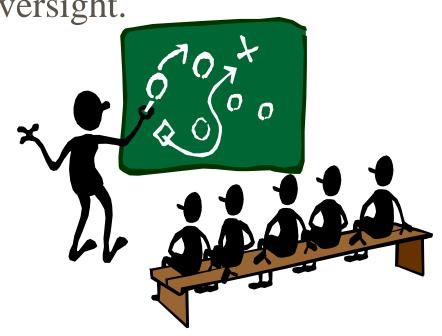


Tour Plan

- Replaces tour permits as of 03/01/2011.
- Acts as a safety and preparedness check.
- Must be submitted for council review if:
 - >500 miles or outside local council borders
 - If attending a national or regional camp/event.
 - For specific activities, i.e. aquatics, climbing, shooting sports, etc. (see planning worksheet)
 - For conditions identified by a local council.
- Helps assure BSA liability insurance coverage.

Adult Involvement

- Parental knowledge and permission.
 - Permission/informed consent forms.
- Chartered organization oversight.
 - Leaders should ask
 - When?
 - Where?
 - Who?
 - How?
 - Why?





Emergency & Reporting (in case of an injury or accident)

- Have an Emergency Plan prepared & practiced
- Emergency Contact List
- Notify local authorities, GTC Executive, and Chartered Organizational Representative (If LDSsponsored unit – contact bishop or stake president)
- LDS units secondary medical coverage may be available through Church Activity Insurance (CAI).
- Other Units Health Special Risk
 (if purchased through local council)

Use BSA Summer Camps

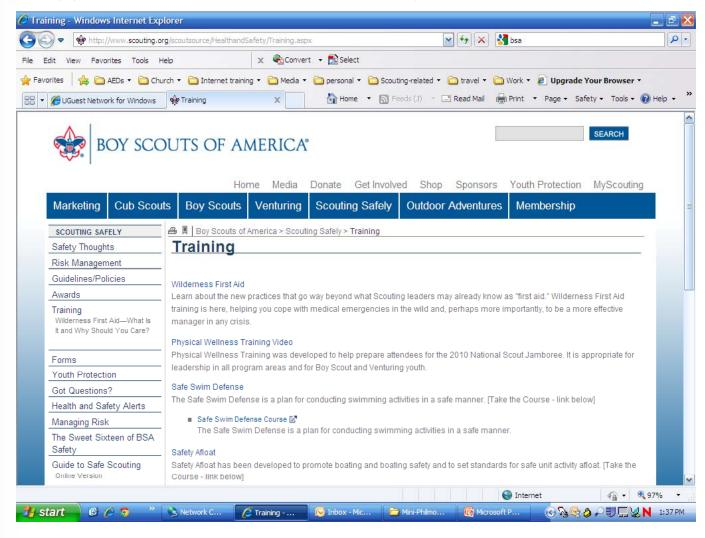
- Encourage use of official BSA camps, when available.
- Ensures BSA standards and certification.
- Trained staff
- Understand safety, insurance, and indemnity issues.

Advance Preparation



- Tour Plan– excellent resource for planning
- Reduces risk of loss or injury
- Promotes safety awareness among leaders and youth
- Reduces risk of litigation involving leaders and BSA
- Prevents disruption to lives of those you serve

New Resources Available



http://www.scouting.org/scoutsource/HealthandSafety/Training.aspx

New Resources Available

- Revised and updated BSA's "Health & Safety" training presentation
 - Totally self-contained
 - Includes all instructor's notes
 - Incorporates video element directly into the training presentation
 - Includes certificates & cards

Have I forgotten anything...?

Prior to an activity... ask:

- Are youth and adults properly registered?
- Any specialized training required?
- Are parents informed & permission slips used?
- Is a tour plan required and obtained?
- Have leaders planned for emergencies and provided an advance safety orientation?
- Are leaders familiar with the *Guide to Safe Scouting* and willing to follow the guidelines?



Know Risk ...not No Risk!!

- The degree of risk in a situation depends on a host of factors that can change from one moment to the next.
- Managing risk often is a matter of considering the "what if" of a situation.
- The best response to risk is to stay out of trouble in the first place. That requires planning, leadership, and an awareness of your surroundings so that you can make good decisions every step of the way.

Contact Information-

Alan A. Rogers | Committee Chair

Risk Management/Health & Safety Committee

BOY SCOUTS OF AMERICA

Great Salt Lake Council

Phone 1-801-596-3541 | Mobile 1-801-597-1014

E-mail rogersaa@ldschurch.org



Any Questions?

